ST. JOSEPH COUNTY BAR ASSOCIATION SURVEY EVALUATING SUPERIOR COURT JUDGES SERVING ST. JOSEPH COUNTY

RESULTS OF THE 2020 SURVEY

ST. JOSEPH COUNTY BAR ASSOCIATION SURVEY EVALUATING SUPERIOR COURT JUDGES SERVING ST. JOSEPH COUNTY

RESULTS OF THE 2020 SURVEY

Background

In 2007, the St. Joseph County Bar Association Board of Governors ("SJCBA") voted to implement a formal program for its members to evaluate judicial performance. Judicial evaluation programs were recommended by the American Bar Association in its "Guidelines for the Evaluation of Judicial Performance" in 2005. The SJCBA created its evaluation process to accomplish two goals: (1) supply reliable and unbiased information to the public about judicial performance needed to make sound judgments regarding the continuation of judges in office; and (2) give the judges feedback to improve their own performance and that of the courts on which they serve. The SJCBA completed and published its first survey in 2008.

Judges in St. Joseph County are installed in office two ways. The judges of the St. Joseph Circuit Court and the St. Joseph Probate Court participate in contested elections and are elected by popular vote. The judges of the St. Joseph Superior Court are appointed by the Governor of Indiana and participate in retention elections. All applicants for an opening on the Superior Court are interviewed by a seven member Judicial Nominating Committee, consisting of three lawyers, three non-lawyers, and one judge from the Indiana Supreme Court or Indiana Court of Appeals. The Nominating Committee nominates five of the applicants for consideration by the Governor of Indiana. The Governor considers the recommendations and appoints the judge. Each Superior Court judge stands for a "yes" or "no" retention election by the public two years after the initial appointment, and then every six years.

The SJCBA Board of Governors decided to evaluate the Superior Court judges, but not the judges who may be subject to contested elections. A contested election provides opportunities for a judge or the judge's opponent to discuss judicial performance. The same opportunities might not exist for a judge subject to a retention vote. An evaluation by the Bar of a judge's judicial performance, when it is not possible to evaluate an opponent running for election against the judge under the same criteria, would not further the two goals of the SJCBA evaluation program.

Methodology

The SJCBA sent a survey by e-mail on August 28, 2020 to its members. The SJCBA also informed its members of the survey by announcements in its monthly newsletter. Members were informed that the survey had to be returned by September 11, 2020.

A separate survey was sent for each judge. The judges evaluated for the 2020 survey are:

Hon. David Chapleau

Hon. Steven Hostetler

Hon. Elizabeth Hurley

Hon. Jenny Pitts Manier

Hon. John Marnocha

Hon. Margot F. Reagan

Hon. Jeffrey Sanford

Survey

The survey instrument covered four categories. Legal Ability; Integrity and Impartiality; Professionalism and Temperament; and Administrative Capability. Each category listed five specific criteria. Respondents were asked to evaluate the judge's performance in each criteria as "exceptional," "above average," "average/acceptable," "below average," "unacceptable," or "cannot rate." Each rating, except "cannot rate," carried a numerical score to calculate an average: exceptional (5); above average (4); average/acceptable (3); below average (2); and unacceptable (1). Respondents were advised to rate only those categories that their personal experience with the specific judge qualified them to have an opinion.

Response Rate

The practices of the lawyers in the SJCBA are diverse, so the number of lawyers who actually appear in court is much smaller than the number of lawyers in the SJCBA. Consequently, only a small percentage of the lawyers who received the survey could be expected to respond. Further, the St. Joseph County Superior Court judges are assigned to either a civil docket or a criminal docket. Many lawyers who represent clients in civil cases do not often represent clients in criminal case, and many lawyers appearing in criminal court, including prosecutors and public defenders, do not often represent clients in civil cases. Consequently many attorneys with the personal experience needed to respond to the survey may have been qualified to evaluate only some of the judges listed, or only some of the criteria.

The total number of surveys returned for each judge follow:

| Hon. David Chapleau | 60 |
|-------------------------|----|
| Hon. Steven Hostetler | 86 |
| Hon. Elizabeth Hurley | 43 |
| Hon. Jenny Pitts Manier | 61 |
| Hon. John Marnocha | 44 |
| Hon. Margot F. Reagan | 49 |
| Hon. Jeffrey Sanford | 51 |

Results

The survey results follow in alphabetical order. The results can also be viewed on the SJCBA website at www.stjoebar.org. Click the "For Everyone" tab then access the "Judicial Survey" folder for the current and past results.

Respectfully submitted,

Michael A. Trippel

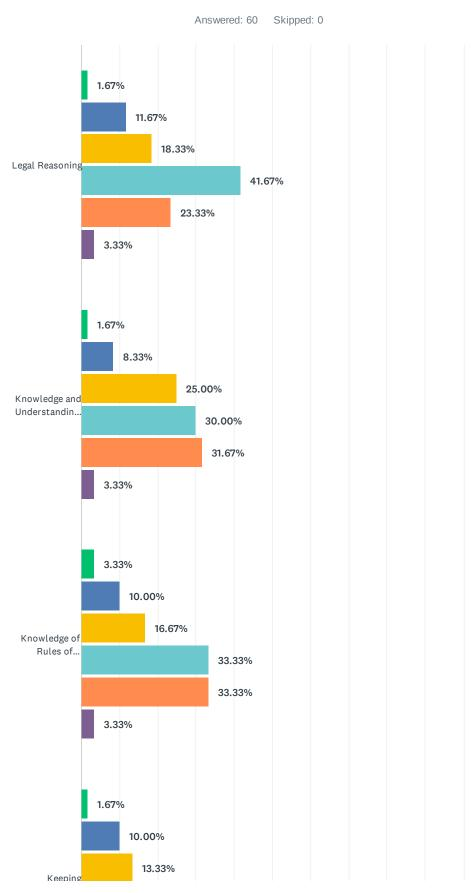
Chair, St. Joseph County Bar Association

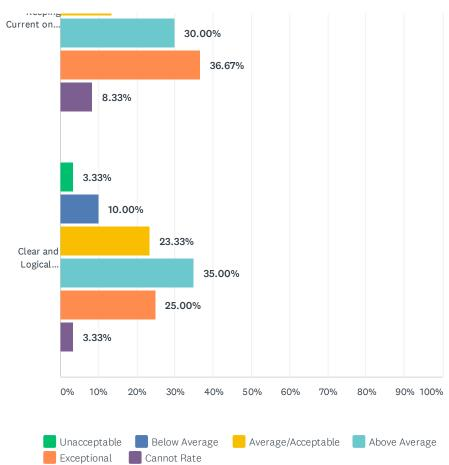
Judicial Evaluation Committee

Jamie C. Woods

Past President, St. Joseph County Bar Association

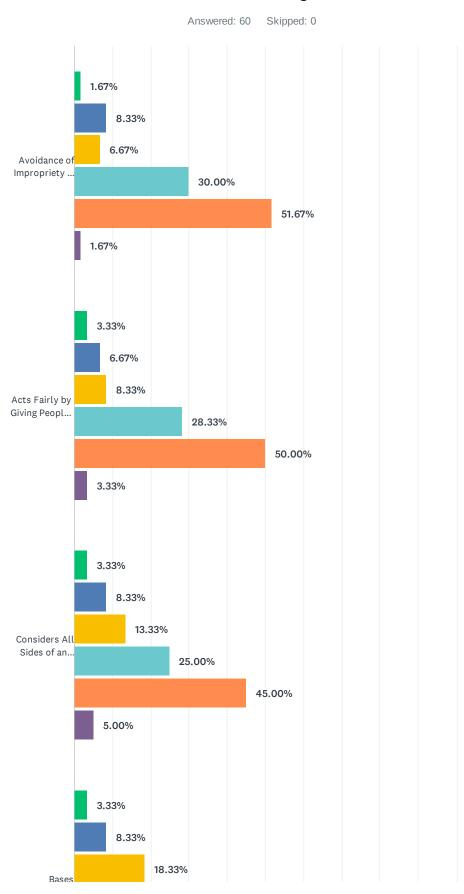
Q1 How Do You Rate This Individual on LEGAL ABILITY, Based on the Following Criteria

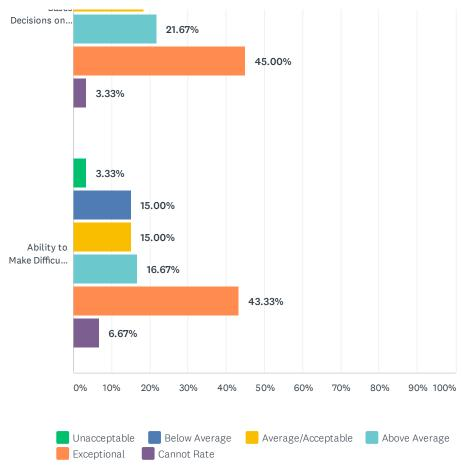




| | UNACCEPTABLE | BELOW AVERAGE | AVERAGE/ACCEPTABLE | ABOVE AVERAGE | EXCEPTIONAL | CANNOT RATE | TOTAL | WEI AVE |
|--|--------------|------------------|--------------------|------------------|--------------|----------------|-------|------------|
| Legal Reasoning | 1.67% 1 | 11.67% 7 | 18.33% 11 | 41.67% 25 | 23.33% 14 | 3.33% | 60 | |
| Knowledge and Understanding of Substantive Law | 1.67% | 8.33% 5 | 25.00% 15 | 30.00% | 31.67% 19 | 3.33% | 60 | |
| Knowledge of Rules of Procedure and Evidence | 3.33% | 10.00% | 16.67% 10 | 33.33% 20 | 33.33% 20 | 3.33% | 60 | |
| Keeping Current on Developments in Law, Procedure and Evidence | 1.67% | 10.00% | 13.33% 8 | 30.00% | 36.67% 22 | 8.33% 5 | 60 | |
| Clear and Logical Communications and Decisions | 3.33% | 10.00% | 23.33% 14 | 35.00% 21 | 25.00% 15 | 3.33% | 60 | |

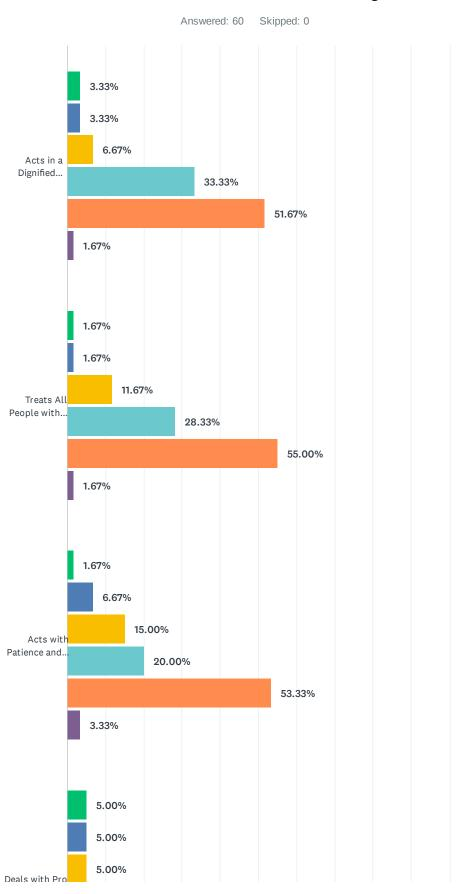
Q2 How Do You Rate This Individual on INTEGRITY AND IMPARTIALITY, Based on the Following Criteria:





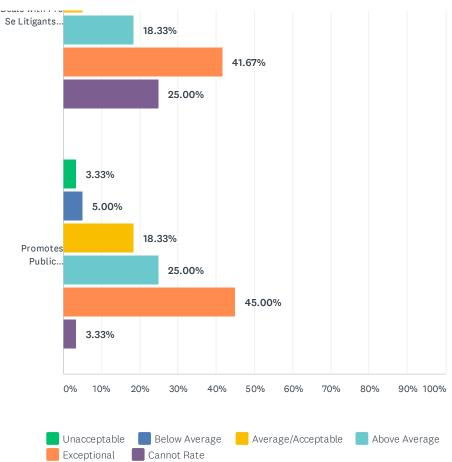
| | UNACCEPTABLE | BELOW AVERAGE | AVERAGE/ACCEPTABLE | ABOVE AVERAGE | EXCEPTIONAL | CANNOT RATE | TOTAL | WEIGH AVERA |
|--|--------------|------------------|--------------------|------------------|--------------|----------------|-------|----------------|
| Avoidance of Impropriety and the Appearance of Impropriety | 1.67% | 8.33% 5 | 6.67% 4 | 30.00% | 51.67% 31 | 1.67% | 60 | |
| Acts Fairly by Giving People Individual Consideration | 3.33% 2 | 6.67% | 8.33% 5 | 28.33% 17 | 50.00% 30 | 3.33% | 60 | |
| Considers All Sides of an Argument With an Open Mind Before Rendering a Decision | 3.33% 2 | 8.33% 5 | 13.33% 8 | 25.00% 15 | 45.00% 27 | 5.00% | 60 | |
| Bases Decisions on the Law and Facts Without Regard to the Identity of the Parties or Counsel | 3.33% | 8.33% 5 | 18.33% 11 | 21.67% | 45.00% 27 | 3.33% | 60 | |
| Ability to Make Difficulty or Unpopular Decisions | 3.33% 2 | 15.00% 9 | 15.00% 9 | 16.67% 10 | 43.33% 26 | 6.67% 4 | 60 | |

Q3 How Do You Rate This Individual on PROFESSIONAL AND TEMPERAMENT, Based on the Following Criteria:



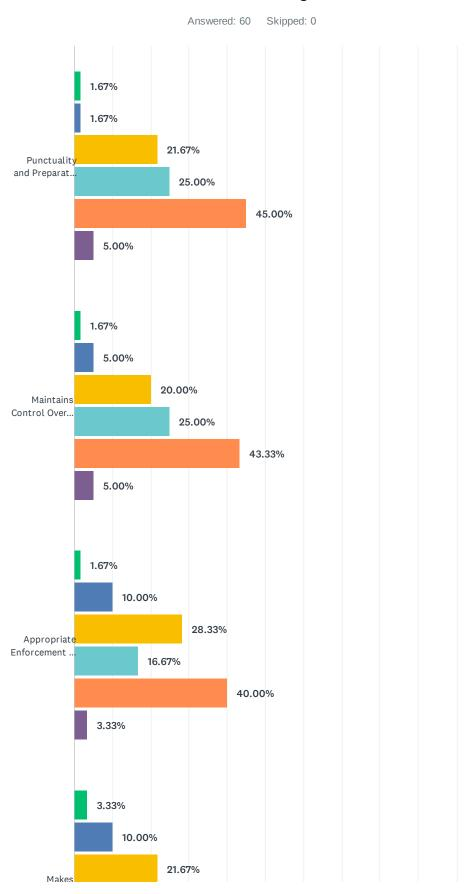
SurveyMonkey

Hon. David Chapleau, 2020 Judicial Evaluation Survey - Retention System Judges

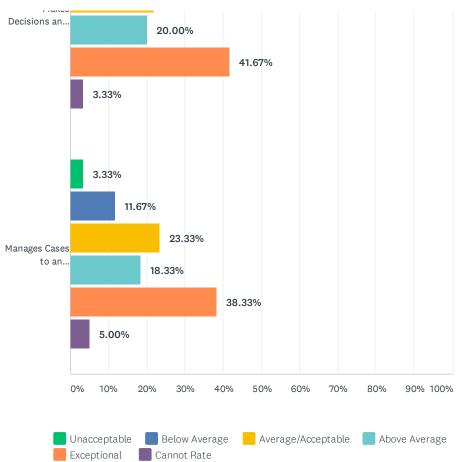


| | UNACCEPTABLE | BELOW AVERAGE | AVERAGE/ACCEPTABLE | ABOVE AVERAGE | EXCEPTIONAL | CANNOT RATE | TOTAL | WEIGH AVER |
|--|--------------|------------------|--------------------|------------------|--------------|----------------|-------|---------------|
| Acts in a Dignified Manner | 3.33% | 3.33% | 6.67% 4 | 33.33% 20 | 51.67% 31 | 1.67% 1 | 60 | |
| Treats All People with Courtesy | 1.67% | 1.67% | 11.67% 7 | 28.33% 17 | 55.00% 33 | 1.67% | 60 | |
| Acts with Patience and Self-Control | 1.67% 1 | 6.67% | 15.00% 9 | 20.00% | 53.33% 32 | 3.33% | 60 | |
| Deals with Pro Se Litigants and Litigation Fairly and Effectively | 5.00% | 5.00% | 5.00% | 18.33% 11 | 41.67% 25 | 25.00% 15 | 60 | |
| Promotes Public Understanding of and Confidence in the Courts | 3.33% | 5.00% | 18.33% 11 | 25.00% 15 | 45.00% 27 | 3.33% | 60 | |

Q4 How Do You Rate This Individual on ADMINISTRATIVE CAPABILITY, Based on the Following Criteria:

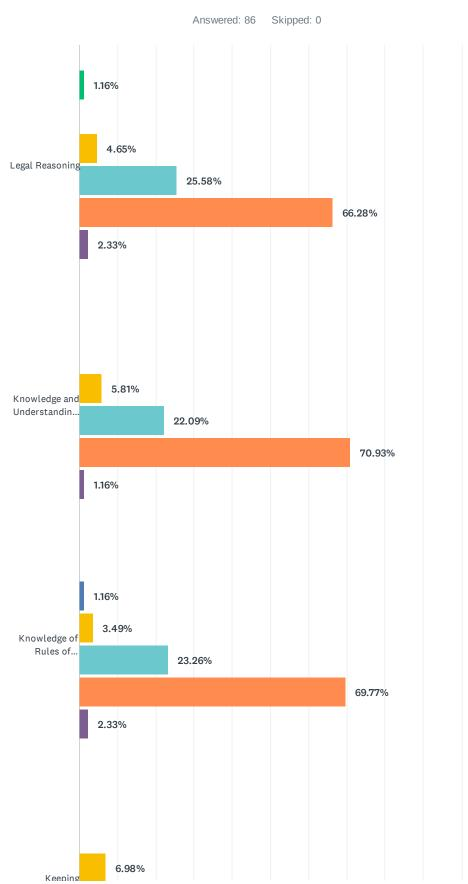


Hon. David Chapleau, 2020 Judicial Evaluation Survey - Retention System Judges

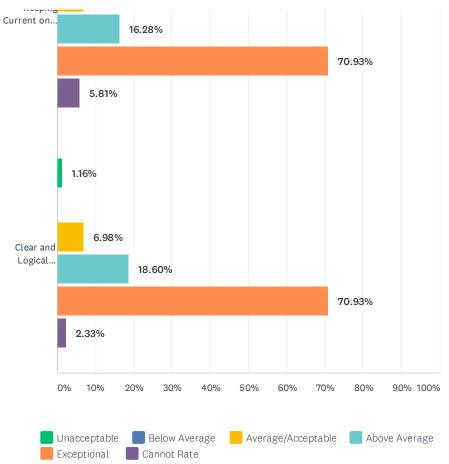


| | UNACCEPTABLE | BELOW AVERAGE | AVERAGE/ACCEPTABLE | ABOVE AVERAGE | EXCEPTIONAL | CANNOT RATE | TOTAL | WEIGHT AVERAG |
|---|--------------|------------------|--------------------|------------------|--------------|----------------|-------|------------------|
| Punctuality and Preparation for Court | 1.67% | 1.67% 1 | 21.67% 13 | 25.00% 15 | 45.00% 27 | 5.00% | 60 | 4 |
| Maintains Control Over the Courtroom | 1.67% | 5.00% | 20.00% | 25.00% 15 | 43.33% 26 | 5.00% | 60 | 4 |
| Appropriate Enforcement of Court Rules, Orders and Deadlines | 1.67% | 10.00% | 28.33% 17 | 16.67% 10 | 40.00% 24 | 3.33% | 60 | ; |
| Makes Decisions and Rulings in a Timely Manner | 3.33% | 10.00% | 21.67% 13 | 20.00% | 41.67% 25 | 3.33% | 60 | ; |
| Manages Cases to an Expeditious Conclusion | 3.33% 2 | 11.67% 7 | 23.33% 14 | 18.33% 11 | 38.33% 23 | 5.00% | 60 | ; |

Q1 How Do You Rate This Individual on LEGAL ABILITY, Based on the Following Criteria

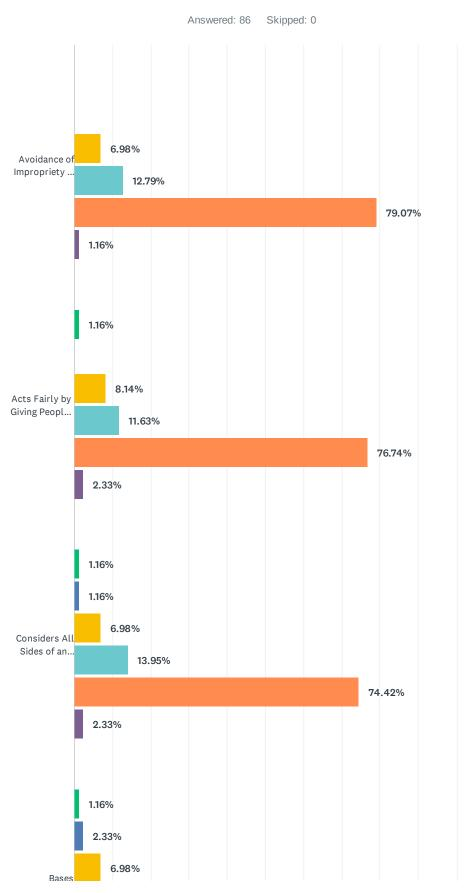


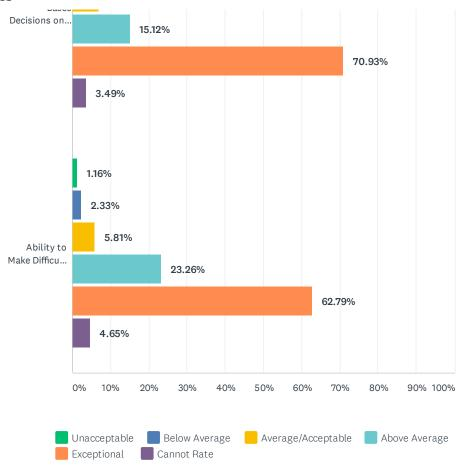
Hon. Steven Hostetler, 2020 Judicial Evaluation Survey - Retention System Judges



| | UNACCEPTABLE | BELOW AVERAGE | AVERAGE/ACCEPTABLE | ABOVE AVERAGE | EXCEPTIONAL | CANNOT RATE | TOTAL | WEI AVE |
|--|--------------|------------------|--------------------|------------------|--------------|----------------|-------|------------|
| Legal Reasoning | 1.16% 1 | 0.00% | 4.65% 4 | 25.58% 22 | 66.28% 57 | 2.33% | 86 | |
| Knowledge and Understanding of Substantive Law | 0.00% | 0.00% | 5.81% 5 | 22.09% 19 | 70.93% 61 | 1.16% | 86 | |
| Knowledge of Rules of Procedure and Evidence | 0.00% | 1.16% | 3.49% 3 | 23.26% 20 | 69.77% 60 | 2.33% | 86 | |
| Keeping Current on Developments in Law, Procedure and Evidence | 0.00% | 0.00% | 6.98% 6 | 16.28% 14 | 70.93% 61 | 5.81% 5 | 86 | |
| Clear and Logical Communications and Decisions | 1.16% | 0.00% | 6.98% 6 | 18.60% 16 | 70.93% 61 | 2.33% | 86 | |

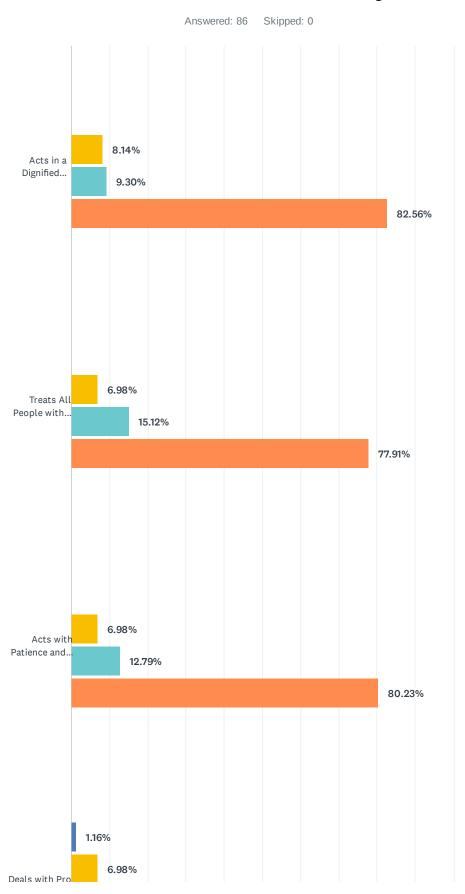
Q2 How Do You Rate This Individual on INTEGRITY AND IMPARTIALITY, Based on the Following Criteria:



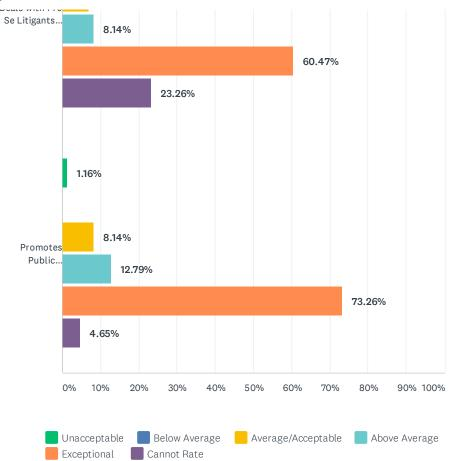


| -, , | , | | | | | | | |
|--|--------------|------------------|--------------------|------------------|--------------|----------------|-------|----------------|
| | UNACCEPTABLE | BELOW AVERAGE | AVERAGE/ACCEPTABLE | ABOVE AVERAGE | EXCEPTIONAL | CANNOT RATE | TOTAL | WEIGH AVERA |
| Avoidance of Impropriety and the Appearance of Impropriety | 0.00% | 0.00% | 6.98% 6 | 12.79% 11 | 79.07% 68 | 1.16% | 86 | |
| Acts Fairly by Giving People Individual Consideration | 1.16% | 0.00% | 8.14% | 11.63% | 76.74% 66 | 2.33% | 86 | |
| Considers All Sides of an Argument With an Open Mind Before Rendering a Decision | 1.16% | 1.16% | 6.98% 6 | 13.95% 12 | 74.42% 64 | 2.33% | 86 | |
| Bases Decisions on the Law and Facts Without Regard to the Identity of the Parties or Counsel | 1.16% | 2.33% | 6.98% 6 | 15.12% 13 | 70.93% 61 | 3.49% | 86 | |
| Ability to Make Difficulty or Unpopular Decisions | 1.16% | 2.33% | 5.81% 5 | 23.26% | 62.79% 54 | 4.65% 4 | 86 | |
| | | | | | | | | |

Q3 How Do You Rate This Individual on PROFESSIONAL AND TEMPERAMENT, Based on the Following Criteria:

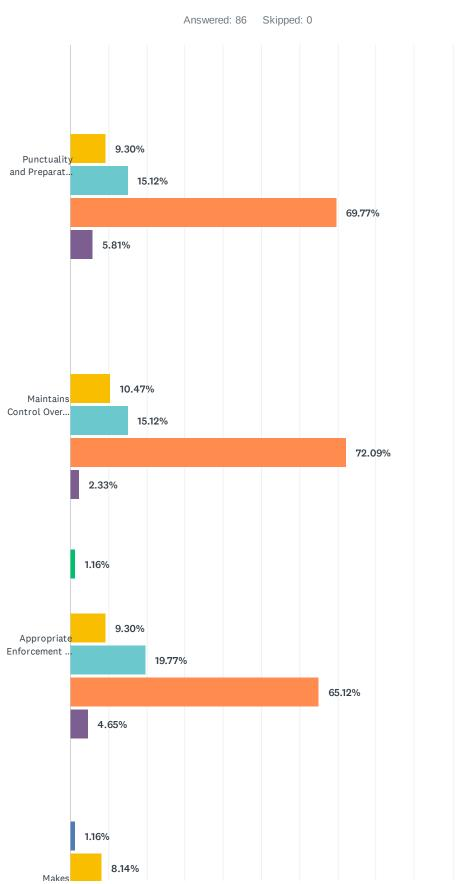


Hon. Steven Hostetler, 2020 Judicial Evaluation Survey - Retention System Judges

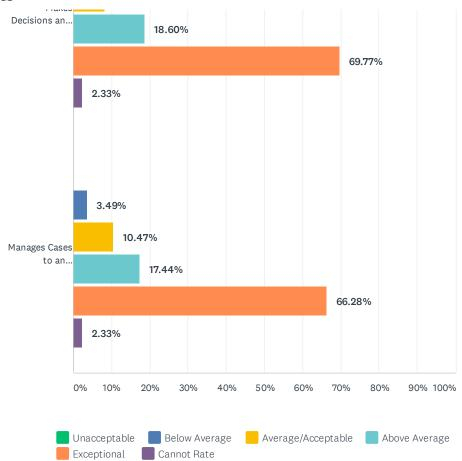


| | UNACCEPTABLE | BELOW AVERAGE | AVERAGE/ACCEPTABLE | ABOVE AVERAGE | EXCEPTIONAL | CANNOT RATE | TOTAL | WEIGI AVER |
|--|--------------|------------------|--------------------|------------------|--------------|----------------|-------|---------------|
| Acts in a Dignified Manner | 0.00% | 0.00% | 8.14% 7 | 9.30% 8 | 82.56% 71 | 0.00% | 86 | |
| Treats All People with Courtesy | 0.00% | 0.00% | 6.98% 6 | 15.12% 13 | 77.91% 67 | 0.00% | 86 | |
| Acts with Patience and Self-Control | 0.00% | 0.00% | 6.98% 6 | 12.79% 11 | 80.23% 69 | 0.00% | 86 | |
| Deals with Pro Se Litigants and Litigation Fairly and Effectively | 0.00% | 1.16% | 6.98% 6 | 8.14% | 60.47% 52 | 23.26% | 86 | |
| Promotes Public Understanding of and Confidence in the Courts | 1.16% | 0.00% | 8.14% 7 | 12.79% 11 | 73.26% 63 | 4.65% 4 | 86 | |

Q4 How Do You Rate This Individual on ADMINISTRATIVE CAPABILITY, Based on the Following Criteria:

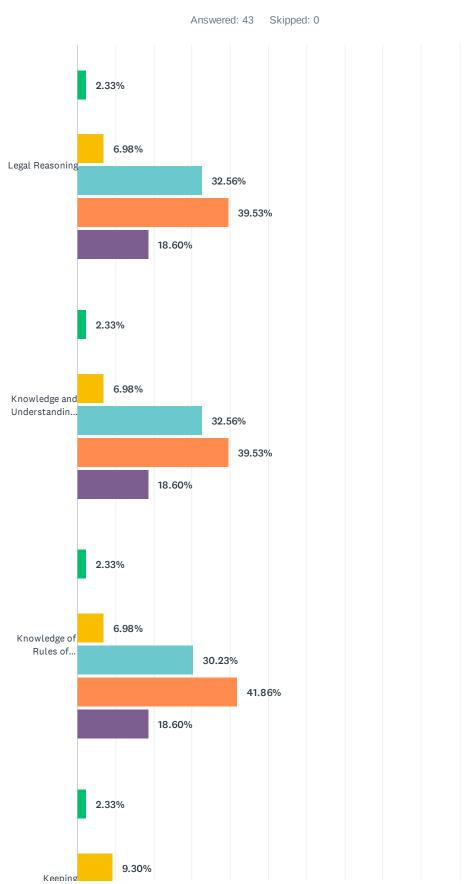


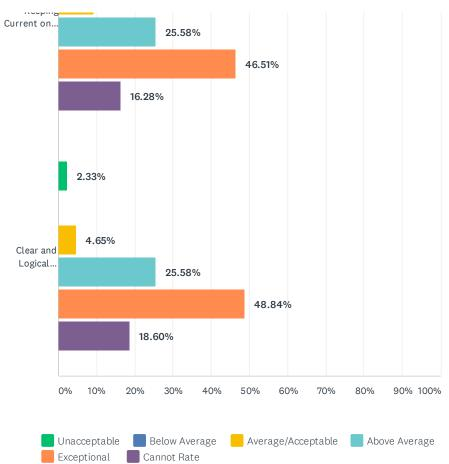
Hon. Steven Hostetler, 2020 Judicial Evaluation Survey - Retention System Judges



| | UNACCEPTABLE | BELOW AVERAGE | AVERAGE/ACCEPTABLE | ABOVE AVERAGE | EXCEPTIONAL | CANNOT RATE | TOTAL | WEIGHT AVERAGE |
|---|--------------|------------------|--------------------|------------------|--------------|----------------|-------|-------------------|
| Punctuality and Preparation for Court | 0.00% | 0.00% | 9.30% 8 | 15.12% 13 | 69.77% 60 | 5.81% 5 | 86 | 4 |
| Maintains Control Over the Courtroom | 0.00% | 0.00% | 10.47% 9 | 15.12% 13 | 72.09% 62 | 2.33% | 86 | 4 |
| Appropriate Enforcement of Court Rules, Orders and Deadlines | 1.16% | 0.00% | 9.30% 8 | 19.77% 17 | 65.12% 56 | 4.65% 4 | 86 | |
| Makes Decisions and Rulings in a Timely Manner | 0.00% | 1.16% | 8.14% 7 | 18.60% 16 | 69.77% 60 | 2.33% | 86 | |
| Manages Cases to an Expeditious Conclusion | 0.00% | 3.49% | 10.47% 9 | 17.44% 15 | 66.28% 57 | 2.33% | 86 | |

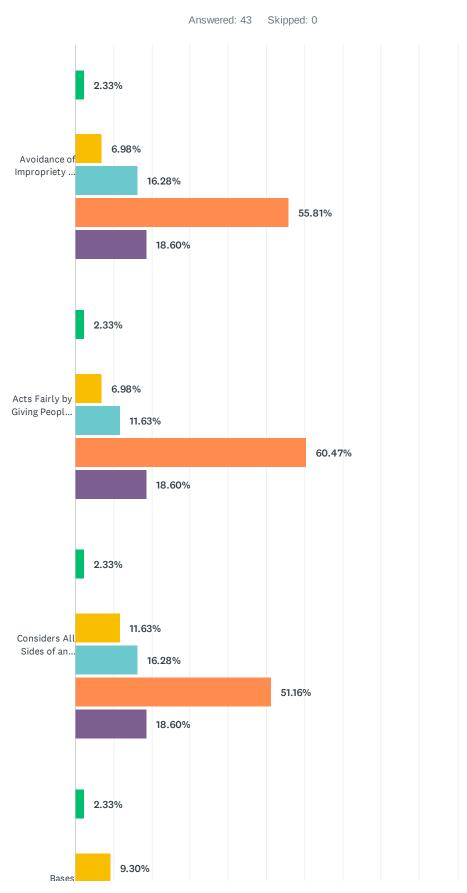
Q1 How Do You Rate This Individual on LEGAL ABILITY, Based on the Following Criteria

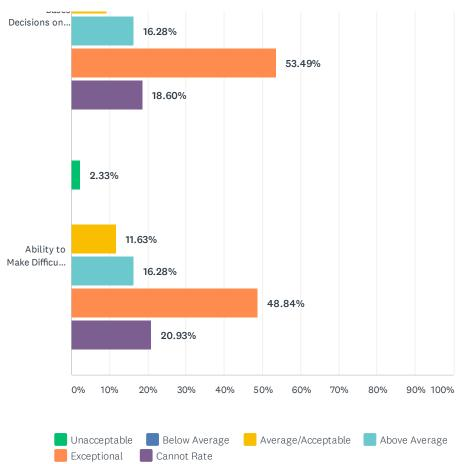




| | UNACCEPTABLE | BELOW AVERAGE | AVERAGE/ACCEPTABLE | ABOVE AVERAGE | EXCEPTIONAL | CANNOT RATE | TOTAL | WE! |
|--|--------------|------------------|--------------------|------------------|--------------|----------------|-------|-----|
| Legal Reasoning | 2.33% | 0.00% | 6.98% 3 | 32.56% 14 | 39.53% 17 | 18.60% 8 | 43 | |
| Knowledge and Understanding of Substantive Law | 2.33% | 0.00% | 6.98% 3 | 32.56% 14 | 39.53% 17 | 18.60% 8 | 43 | |
| Knowledge of Rules of Procedure and Evidence | 2.33% | 0.00% | 6.98% 3 | 30.23% 13 | 41.86% 18 | 18.60% 8 | 43 | |
| Keeping Current on Developments in Law, Procedure and Evidence | 2.33% | 0.00% | 9.30% 4 | 25.58% 11 | 46.51% 20 | 16.28% 7 | 43 | |
| Clear and Logical Communications and Decisions | 2.33% | 0.00% | 4.65% 2 | 25.58% 11 | 48.84% 21 | 18.60% 8 | 43 | |

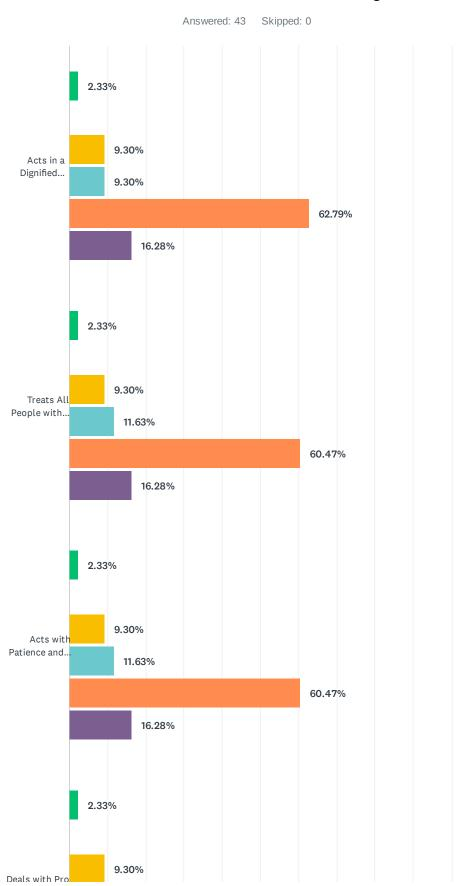
Q2 How Do You Rate This Individual on INTEGRITY AND IMPARTIALITY, Based on the Following Criteria:



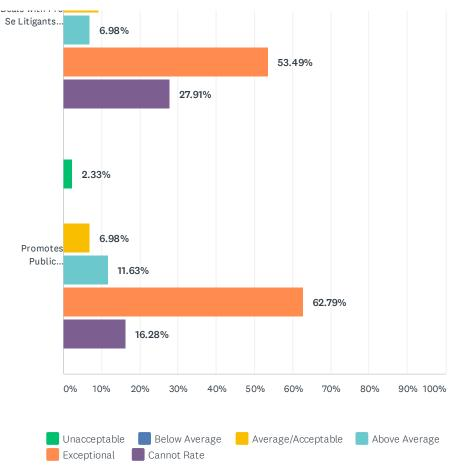


| , 9 | | | | | | | | |
|--|--------------|------------------|--------------------|------------------|--------------|----------------|-------|----------------|
| | UNACCEPTABLE | BELOW AVERAGE | AVERAGE/ACCEPTABLE | ABOVE AVERAGE | EXCEPTIONAL | CANNOT RATE | TOTAL | WEIGH AVERA |
| Avoidance of Impropriety and the Appearance of Impropriety | 2.33% | 0.00% | 6.98% | 16.28% 7 | 55.81% 24 | 18.60% 8 | 43 | |
| Acts Fairly by Giving People Individual Consideration | 2.33% | 0.00% | 6.98% | 11.63% | 60.47% | 18.60% 8 | 43 | |
| Considers All Sides of an Argument With an Open Mind Before Rendering a Decision | 2.33% | 0.00% | 11.63% 5 | 16.28% 7 | 51.16% 22 | 18.60% | 43 | |
| Bases Decisions on the Law and Facts Without Regard to the Identity of the Parties or Counsel | 2.33% | 0.00% | 9.30% 4 | 16.28% 7 | 53.49% 23 | 18.60% | 43 | |
| Ability to Make Difficulty or Unpopular Decisions | 2.33% | 0.00% | 11.63% 5 | 16.28% 7 | 48.84% 21 | 20.93% 9 | 43 | |
| | | | | | | | | |

Q3 How Do You Rate This Individual on PROFESSIONAL AND TEMPERAMENT, Based on the Following Criteria:

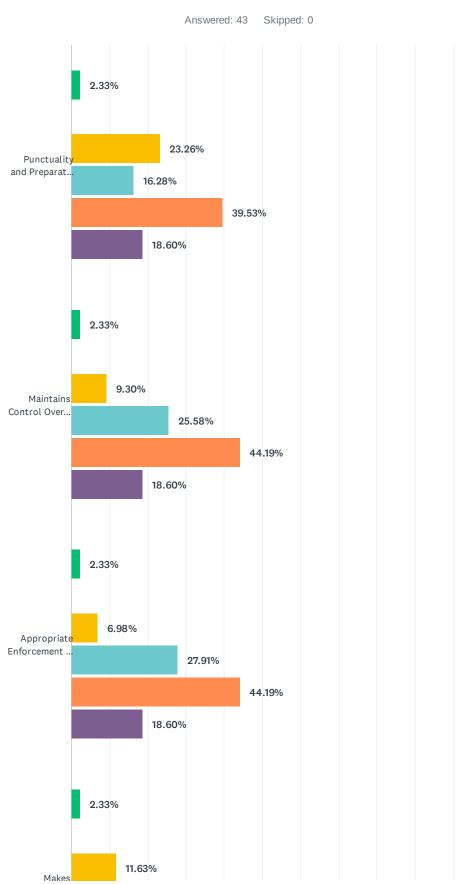


Hon. Elizabeth Hurley, 2020 Judicial Evaluation Survey - Retention System Judges

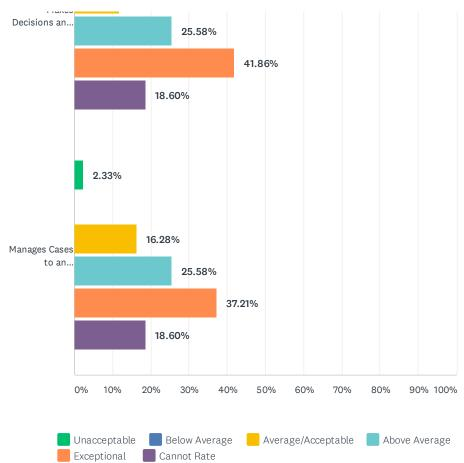


| | UNACCEPTABLE | BELOW AVERAGE | AVERAGE/ACCEPTABLE | ABOVE AVERAGE | EXCEPTIONAL | CANNOT RATE | TOTAL | WEIGI AVER |
|---|--------------|------------------|--------------------|------------------|--------------|----------------|-------|---------------|
| Acts in a Dignified Manner | 2.33% | 0.00% | 9.30% 4 | 9.30% 4 | 62.79% 27 | 16.28% 7 | 43 | |
| Treats All People with Courtesy | 2.33% | 0.00% | 9.30% 4 | 11.63% 5 | 60.47% 26 | 16.28% 7 | 43 | |
| Acts with Patience and Self-Control | 2.33% | 0.00% | 9.30% 4 | 11.63% 5 | 60.47% 26 | 16.28% 7 | 43 | |
| Deals with Pro Se Litigants and Litigation Fairly and Effectively | 2.33% | 0.00% | 9.30% 4 | 6.98% | 53.49% 23 | 27.91% 12 | 43 | |
| Promotes Public Understanding of and Confidence in the Courts | 2.33% | 0.00% | 6.98% 3 | 11.63% 5 | 62.79% 27 | 16.28% 7 | 43 | |

Q4 How Do You Rate This Individual on ADMINISTRATIVE CAPABILITY, Based on the Following Criteria:

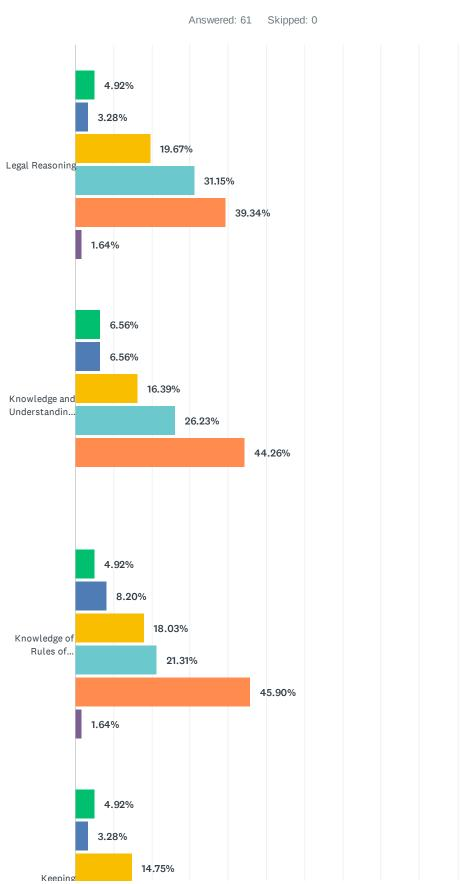


Hon. Elizabeth Hurley, 2020 Judicial Evaluation Survey - Retention System Judges

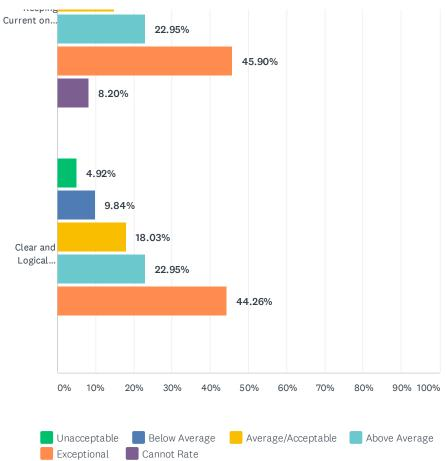


| | UNACCEPTABLE | BELOW AVERAGE | AVERAGE/ACCEPTABLE | ABOVE AVERAGE | EXCEPTIONAL | CANNOT RATE | TOTAL | WEIGHT AVERAGE |
|--|--------------|------------------|--------------------|------------------|--------------|----------------|-------|-------------------|
| Punctuality and Preparation for Court | 2.33% | 0.00% | 23.26% | 16.28% 7 | 39.53% 17 | 18.60% 8 | 43 | |
| Maintains Control Over the Courtroom | 2.33% | 0.00% | 9.30% 4 | 25.58% 11 | 44.19% 19 | 18.60% 8 | 43 | |
| Appropriate Enforcement of Court Rules, Orders and Deadlines | 2.33% | 0.00% | 6.98% | 27.91% 12 | 44.19% 19 | 18.60% 8 | 43 | |
| Makes Decisions and Rulings in a Timely Manner | 2.33% | 0.00% | 11.63% 5 | 25.58% 11 | 41.86% 18 | 18.60% 8 | 43 | 4 |
| Manages Cases to an Expeditious Conclusion | 2.33% | 0.00% | 16.28% 7 | 25.58% 11 | 37.21% 16 | 18.60% 8 | 43 | |

Q1 How Do You Rate This Individual on LEGAL ABILITY, Based on the Following Criteria

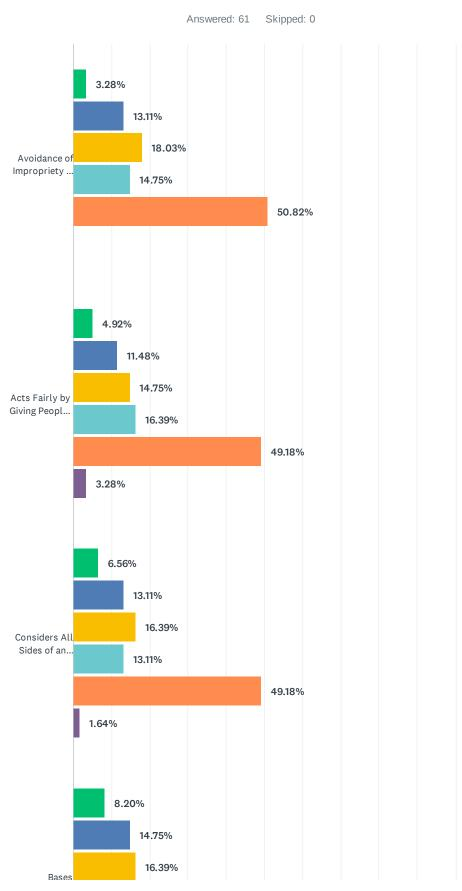


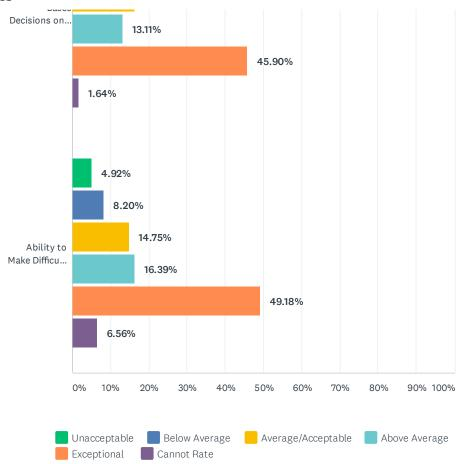
Hon. Jenny Pitts Manier, 2020 Judicial Evaluation Survey - Retention System Judges



| | UNACCEPTABLE | BELOW AVERAGE | AVERAGE/ACCEPTABLE | ABOVE AVERAGE | EXCEPTIONAL | CANNOT RATE | TOTAL | WEI |
|--|--------------|------------------|--------------------|------------------|--------------|----------------|-------|-----|
| Legal Reasoning | 4.92% 3 | 3.28% | 19.67% 12 | 31.15% 19 | 39.34% 24 | 1.64% 1 | 61 | |
| Knowledge and Understanding of Substantive Law | 6.56% 4 | 6.56% | 16.39% 10 | 26.23% 16 | 44.26% 27 | 0.00% | 61 | |
| Knowledge of Rules of Procedure and Evidence | 4.92% 3 | 8.20% 5 | 18.03% 11 | 21.31% | 45.90% 28 | 1.64% | 61 | |
| Keeping Current on Developments in Law, Procedure and Evidence | 4.92% | 3.28% | 14.75% 9 | 22.95% 14 | 45.90% 28 | 8.20% 5 | 61 | |
| Clear and Logical Communications and Decisions | 4.92% 3 | 9.84% | 18.03% 11 | 22.95% 14 | 44.26% 27 | 0.00% | 61 | |

Q2 How Do You Rate This Individual on INTEGRITY AND IMPARTIALITY, Based on the Following Criteria:

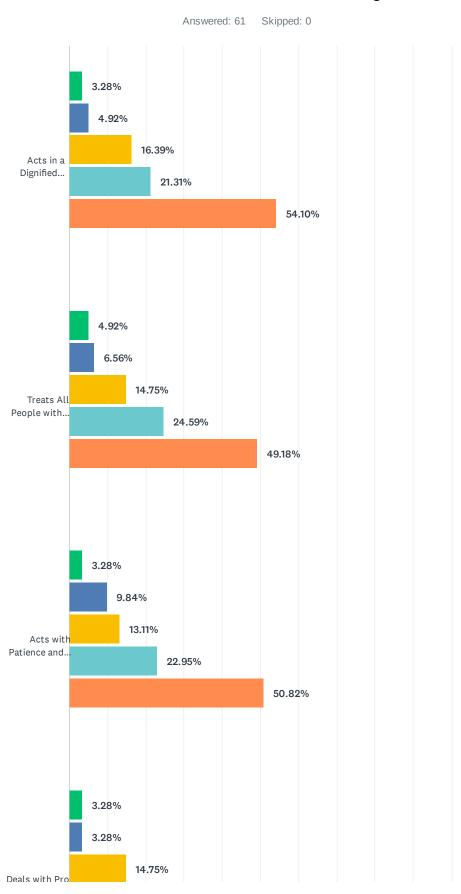




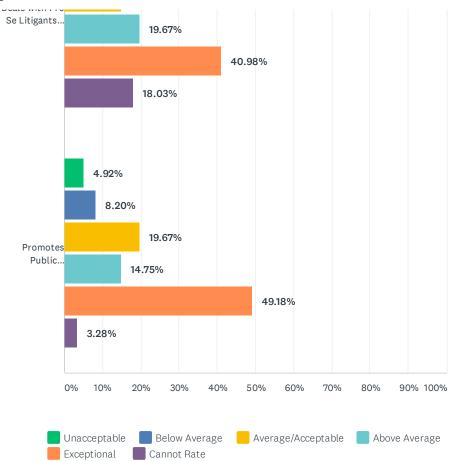
SurveyMonkey

| | UNACCEPTABLE | BELOW AVERAGE | AVERAGE/ACCEPTABLE | ABOVE AVERAGE | EXCEPTIONAL | CANNOT RATE | TOTAL | WEIGH AVERA |
|--|--------------|------------------|--------------------|------------------|--------------|----------------|-------|----------------|
| Avoidance of Impropriety and the Appearance of Impropriety | 3.28% 2 | 13.11% | 18.03% 11 | 14.75% 9 | 50.82% | 0.00% | 61 | |
| Acts Fairly by Giving People Individual Consideration | 4.92% 3 | 11.48% | 14.75% 9 | 16.39% 10 | 49.18% 30 | 3.28% | 61 | |
| Considers All Sides of an Argument With an Open Mind Before Rendering a Decision | 6.56% 4 | 13.11% | 16.39% 10 | 13.11% | 49.18% 30 | 1.64% | 61 | |
| Bases Decisions on the Law and Facts Without Regard to the Identity of the Parties or Counsel | 8.20% 5 | 14.75% 9 | 16.39% 10 | 13.11% | 45.90% 28 | 1.64% | 61 | |
| Ability to Make Difficulty or Unpopular Decisions | 4.92% 3 | 8.20% 5 | 14.75% 9 | 16.39% 10 | 49.18% 30 | 6.56% 4 | 61 | |

Q3 How Do You Rate This Individual on PROFESSIONAL AND TEMPERAMENT, Based on the Following Criteria:

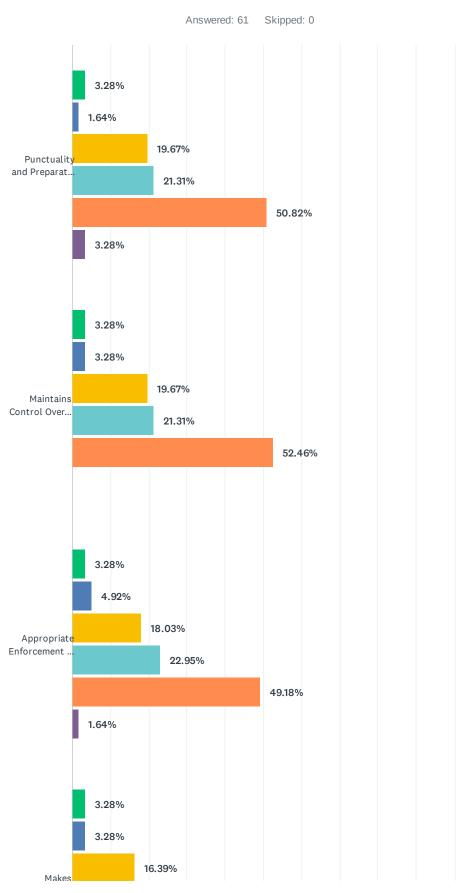


Hon. Jenny Pitts Manier, 2020 Judicial Evaluation Survey - Retention System Judges

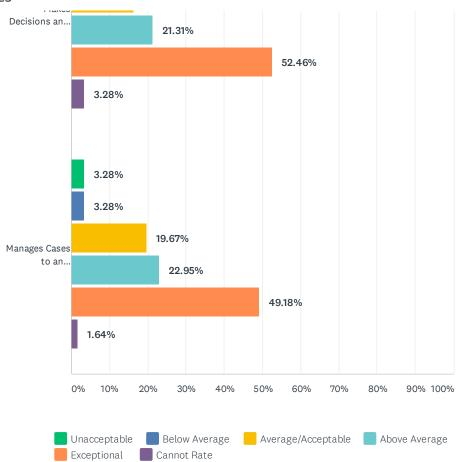


| | UNACCEPTABLE | BELOW AVERAGE | AVERAGE/ACCEPTABLE | ABOVE AVERAGE | EXCEPTIONAL | CANNOT RATE | TOTAL | WEIGH AVER |
|--|--------------|------------------|--------------------|------------------|--------------|----------------|-------|---------------|
| Acts in a Dignified Manner | 3.28% | 4.92% 3 | 16.39% 10 | 21.31% 13 | 54.10% 33 | 0.00% | 61 | |
| Treats All People with Courtesy | 4.92% | 6.56% 4 | 14.75% 9 | 24.59% 15 | 49.18% 30 | 0.00% | 61 | |
| Acts with Patience and Self-Control | 3.28% | 9.84% | 13.11% 8 | 22.95% 14 | 50.82% 31 | 0.00% | 61 | |
| Deals with Pro Se Litigants and Litigation Fairly and Effectively | 3.28% | 3.28% | 14.75% 9 | 19.67% 12 | 40.98% 25 | 18.03% 11 | 61 | |
| Promotes Public Understanding of and Confidence in the Courts | 4.92% | 8.20% 5 | 19.67% 12 | 14.75% 9 | 49.18% 30 | 3.28% | 61 | |

Q4 How Do You Rate This Individual on ADMINISTRATIVE CAPABILITY, Based on the Following Criteria:

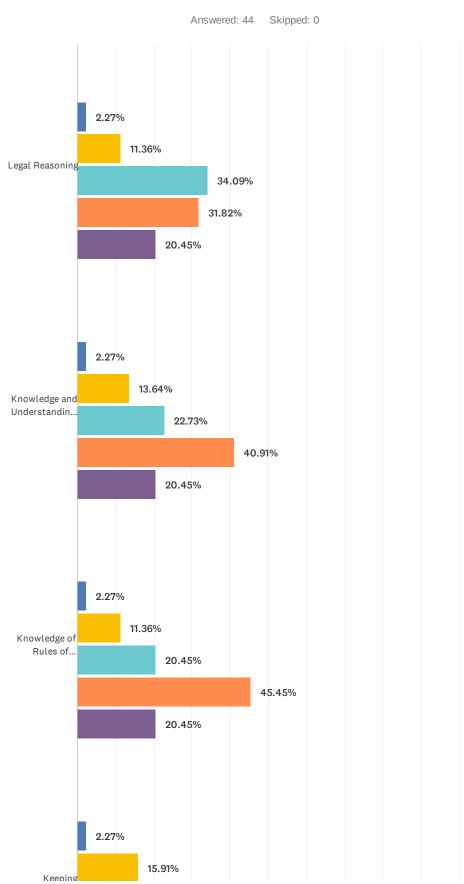


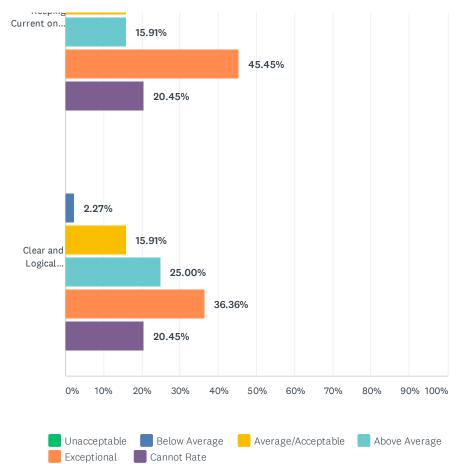
Hon. Jenny Pitts Manier, 2020 Judicial Evaluation Survey - Retention System Judges



| | UNACCEPTABLE | BELOW AVERAGE | AVERAGE/ACCEPTABLE | ABOVE AVERAGE | EXCEPTIONAL | CANNOT RATE | TOTAL | WEIGHT AVERAG |
|---|--------------|------------------|--------------------|------------------|--------------|----------------|-------|------------------|
| Punctuality and Preparation for Court | 3.28% | 1.64% | 19.67% 12 | 21.31% | 50.82% 31 | 3.28% | 61 | |
| Maintains Control Over the Courtroom | 3.28% | 3.28% | 19.67% 12 | 21.31% | 52.46% 32 | 0.00% | 61 | |
| Appropriate Enforcement of Court Rules, Orders and Deadlines | 3.28% | 4.92% | 18.03% 11 | 22.95% 14 | 49.18% 30 | 1.64% | 61 | |
| Makes Decisions and Rulings in a Timely Manner | 3.28% | 3.28% | 16.39% 10 | 21.31% | 52.46% 32 | 3.28% | 61 | |
| Manages Cases to an Expeditious Conclusion | 3.28% 2 | 3.28% | 19.67% 12 | 22.95% 14 | 49.18% 30 | 1.64% | 61 | |

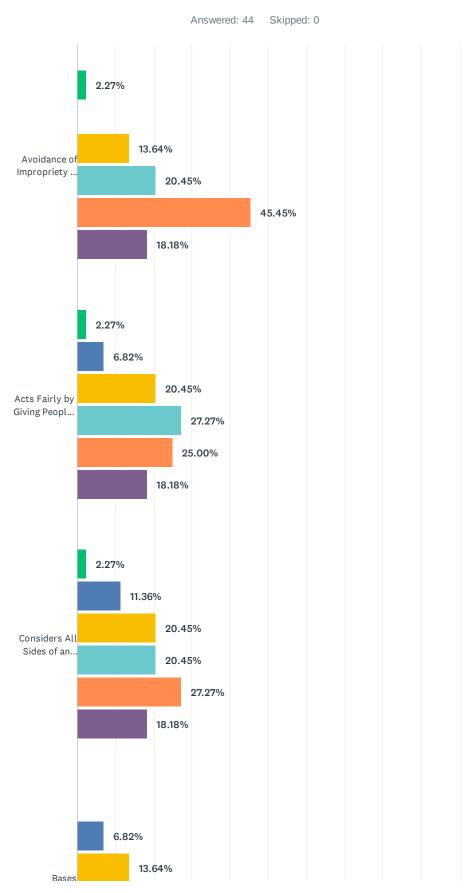
Q1 How Do You Rate This Individual on LEGAL ABILITY, Based on the Following Criteria

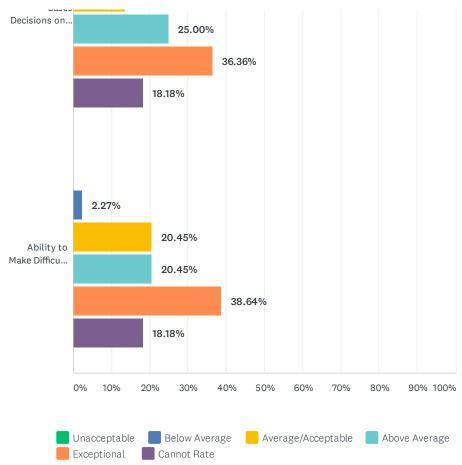




| | UNACCEPTABLE | BELOW AVERAGE | AVERAGE/ACCEPTABLE | ABOVE AVERAGE | EXCEPTIONAL | CANNOT RATE | TOTAL | WE AVE |
|--|--------------|------------------|--------------------|------------------|--------------|----------------|-------|-----------|
| Legal Reasoning | 0.00% | 2.27% | 11.36% 5 | 34.09% 15 | 31.82% 14 | 20.45% 9 | 44 | |
| Knowledge and Understanding of Substantive Law | 0.00% | 2.27% | 13.64% 6 | 22.73% 10 | 40.91% 18 | 20.45% | 44 | |
| Knowledge of Rules of Procedure and Evidence | 0.00% | 2.27% | 11.36% 5 | 20.45% | 45.45% 20 | 20.45% | 44 | |
| Keeping Current on Developments in Law, Procedure and Evidence | 0.00% | 2.27% | 15.91% 7 | 15.91% 7 | 45.45% 20 | 20.45% | 44 | |
| Clear and Logical Communications and Decisions | 0.00% | 2.27% | 15.91% 7 | 25.00% 11 | 36.36% 16 | 20.45% | 44 | |

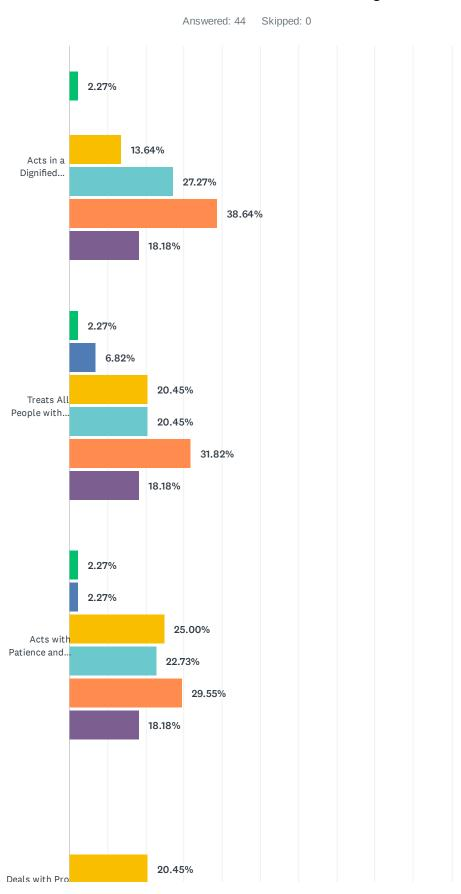
Q2 How Do You Rate This Individual on INTEGRITY AND IMPARTIALITY, Based on the Following Criteria:



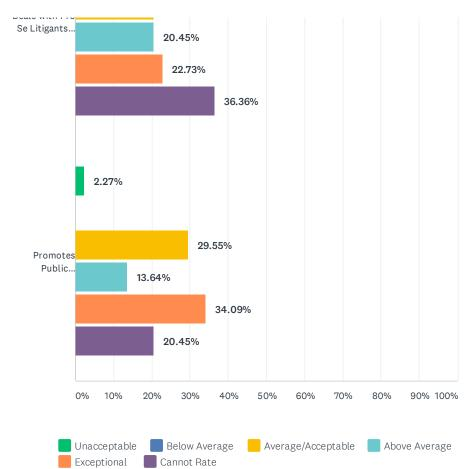


| , , | | | | | | | | |
|--|--------------|------------------|--------------------|------------------|--------------|----------------|-------|----------------|
| | UNACCEPTABLE | BELOW AVERAGE | AVERAGE/ACCEPTABLE | ABOVE AVERAGE | EXCEPTIONAL | CANNOT RATE | TOTAL | WEIGH AVERA |
| Avoidance of Impropriety and the Appearance of Impropriety | 2.27% | 0.00% | 13.64% | 20.45% 9 | 45.45% 20 | 18.18% 8 | 44 | |
| Acts Fairly by Giving People Individual Consideration | 2.27% | 6.82% | 20.45% | 27.27% 12 | 25.00% 11 | 18.18% 8 | 44 | |
| Considers All Sides of an Argument With an Open Mind Before Rendering a Decision | 2.27% | 11.36% 5 | 20.45% 9 | 20.45% | 27.27% 12 | 18.18% | 44 | |
| Bases Decisions on the Law and Facts Without Regard to the Identity of the Parties or Counsel | 0.00% | 6.82% | 13.64% 6 | 25.00% 11 | 36.36% 16 | 18.18% 8 | 44 | |
| Ability to Make Difficulty or Unpopular Decisions | 0.00% | 2.27% | 20.45% 9 | 20.45% | 38.64% 17 | 18.18% 8 | 44 | |

Q3 How Do You Rate This Individual on PROFESSIONAL AND TEMPERAMENT, Based on the Following Criteria:

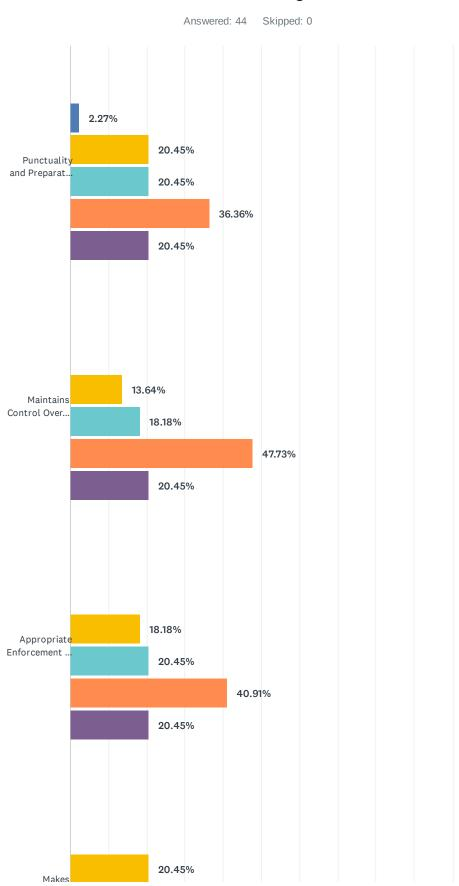


Judges

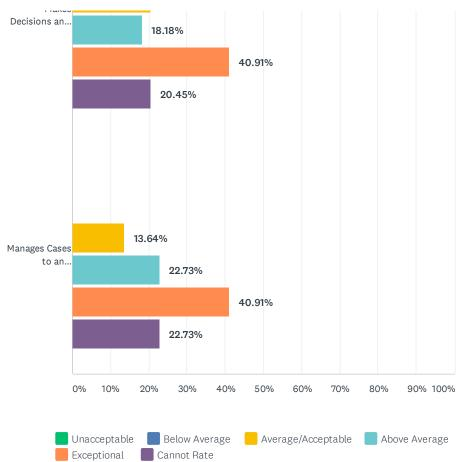


| | UNACCEPTABLE | BELOW AVERAGE | AVERAGE/ACCEPTABLE | ABOVE AVERAGE | EXCEPTIONAL | CANNOT RATE | TOTAL | WEIGI AVER/ |
|--|--------------|------------------|--------------------|------------------|--------------|----------------|-------|----------------|
| Acts in a Dignified Manner | 2.27% | 0.00% | 13.64% 6 | 27.27% 12 | 38.64% 17 | 18.18% 8 | 44 | |
| Treats All People with Courtesy | 2.27% | 6.82% | 20.45% 9 | 20.45% | 31.82% 14 | 18.18% | 44 | |
| Acts with Patience and Self-Control | 2.27% | 2.27% | 25.00% 11 | 22.73% 10 | 29.55% 13 | 18.18% | 44 | |
| Deals with Pro Se Litigants and Litigation Fairly and Effectively | 0.00% | 0.00% | 20.45% | 20.45% | 22.73% 10 | 36.36% 16 | 44 | |
| Promotes Public Understanding of and Confidence in the Courts | 2.27% | 0.00% | 29.55% 13 | 13.64% | 34.09% 15 | 20.45% | 44 | |

Q4 How Do You Rate This Individual on ADMINISTRATIVE CAPABILITY, Based on the Following Criteria:

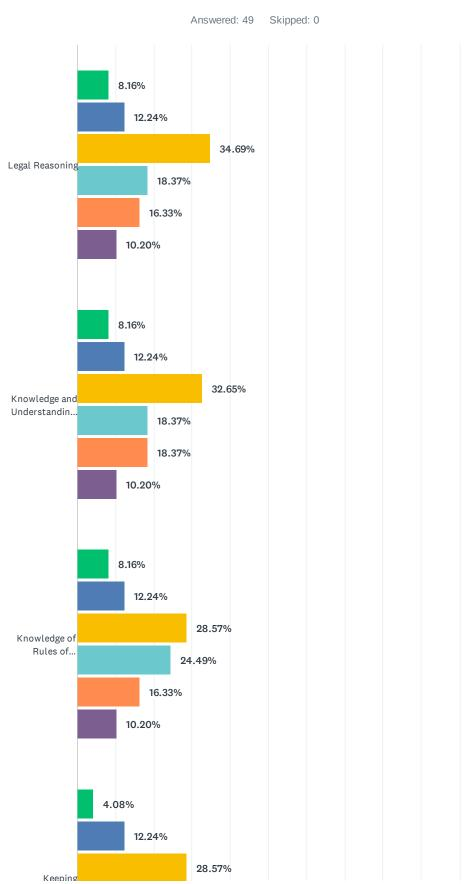


Hon. John Marnocha, 2020 Judicial Evaluation Survey - Retention System Judges

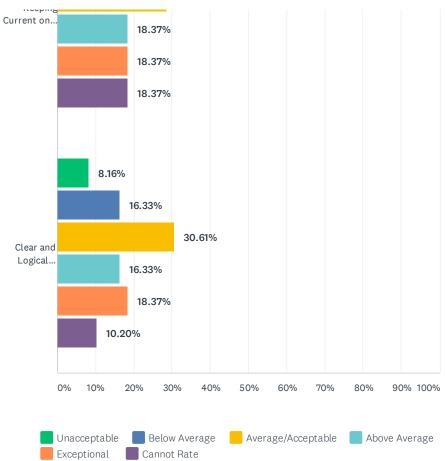


| | UNACCEPTABLE | BELOW AVERAGE | AVERAGE/ACCEPTABLE | ABOVE AVERAGE | EXCEPTIONAL | CANNOT RATE | TOTAL | WEIGHT AVERAG |
|---|--------------|------------------|--------------------|------------------|--------------|----------------|-------|------------------|
| Punctuality and Preparation for Court | 0.00% | 2.27% | 20.45% 9 | 20.45% | 36.36% 16 | 20.45% | 44 | 4 |
| Maintains Control Over the Courtroom | 0.00% | 0.00% | 13.64% 6 | 18.18% 8 | 47.73% 21 | 20.45% | 44 | 4 |
| Appropriate Enforcement of Court Rules, Orders and Deadlines | 0.00% | 0.00% | 18.18% 8 | 20.45% | 40.91% 18 | 20.45% | 44 | |
| Makes Decisions and Rulings in a Timely Manner | 0.00% | 0.00% | 20.45% 9 | 18.18% | 40.91% 18 | 20.45% | 44 | |
| Manages Cases to an Expeditious Conclusion | 0.00% | 0.00% | 13.64% 6 | 22.73% 10 | 40.91% 18 | 22.73% 10 | 44 | , |

Q1 How Do You Rate This Individual on LEGAL ABILITY, Based on the Following Criteria

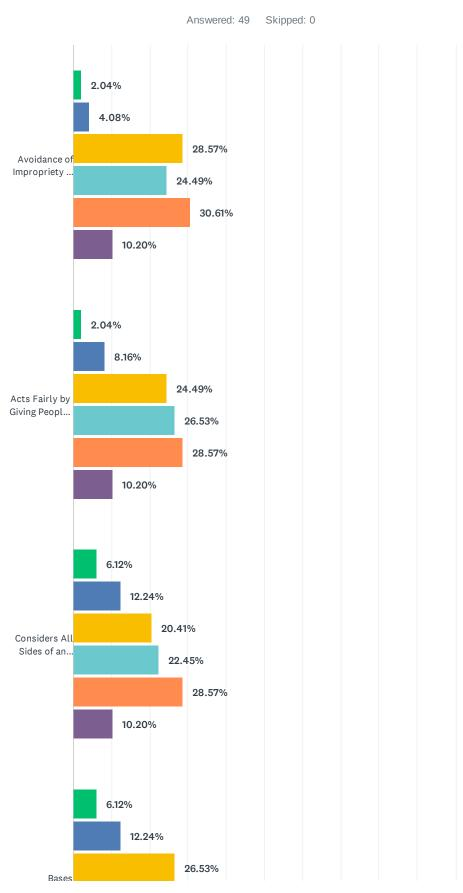


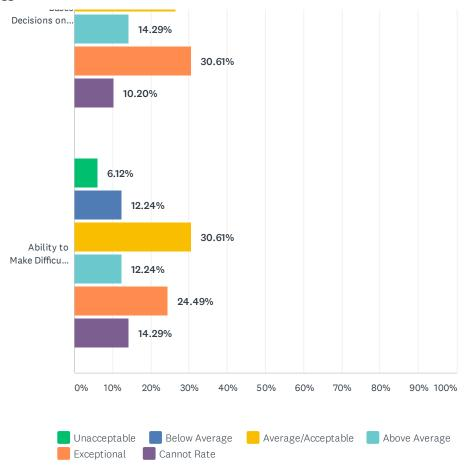
Hon. Margot F. Reagan, 2020 Judicial Evaluation Survey - Retention System Judges



| | UNACCEPTABLE | BELOW AVERAGE | AVERAGE/ACCEPTABLE | ABOVE AVERAGE | EXCEPTIONAL | CANNOT RATE | TOTAL | WEI |
|--|--------------|------------------|--------------------|------------------|-------------|----------------|-------|-----|
| Legal Reasoning | 8.16% 4 | 12.24% 6 | 34.69% 17 | 18.37% 9 | 16.33% 8 | 10.20% 5 | 49 | |
| Knowledge and Understanding of Substantive Law | 8.16% | 12.24% 6 | 32.65% 16 | 18.37% 9 | 18.37% 9 | 10.20% 5 | 49 | |
| Knowledge of Rules of Procedure and Evidence | 8.16% | 12.24% 6 | 28.57% 14 | 24.49% 12 | 16.33% 8 | 10.20% 5 | 49 | |
| Keeping Current on Developments in Law, Procedure and Evidence | 4.08% | 12.24% | 28.57% 14 | 18.37% 9 | 18.37% 9 | 18.37% 9 | 49 | |
| Clear and Logical Communications and Decisions | 8.16% 4 | 16.33% 8 | 30.61% 15 | 16.33% 8 | 18.37% 9 | 10.20% 5 | 49 | |

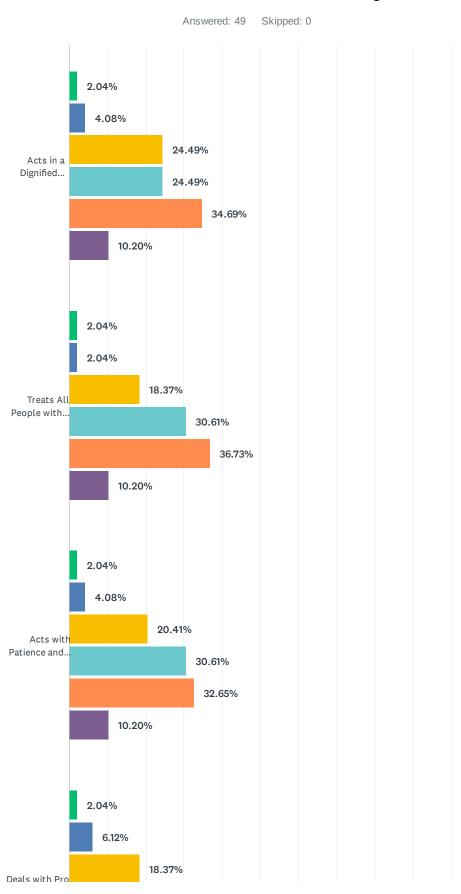
Q2 How Do You Rate This Individual on INTEGRITY AND IMPARTIALITY, Based on the Following Criteria:



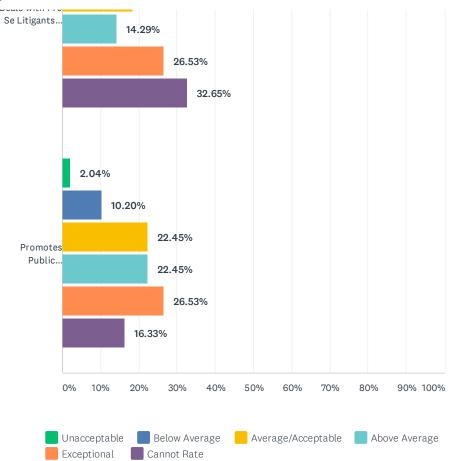


| | UNACCEPTABLE | BELOW | AVERAGE/ACCEPTABLE | ABOVE | EXCEPTIONAL | CANNOT | TOTAL | WEIGH |
|--|---------------|-------------|--------------------|--------------|--------------|-------------|-------|-------|
| | UNACCEP TABLE | AVERAGE | AVERAGE/ACCEPTABLE | AVERAGE | EXCEPTIONAL | RATE | IUIAL | AVERA |
| Avoidance of Impropriety and the Appearance of Impropriety | 2.04% | 4.08% | 28.57% 14 | 24.49% | 30.61% 15 | 10.20% 5 | 49 | |
| Acts Fairly by Giving People Individual Consideration | 2.04% | 8.16% | 24.49% 12 | 26.53% 13 | 28.57% 14 | 10.20% | 49 | |
| Considers All Sides of an Argument With an Open Mind Before Rendering a Decision | 6.12% | 12.24% | 20.41% | 22.45% 11 | 28.57% 14 | 10.20% | 49 | |
| Bases Decisions on the Law and Facts Without Regard to the Identity of the Parties or Counsel | 6.12% | 12.24% | 26.53% 13 | 14.29% 7 | 30.61% 15 | 10.20% | 49 | |
| Ability to Make Difficulty or Unpopular Decisions | 6.12% | 12.24% 6 | 30.61% 15 | 12.24% 6 | 24.49% 12 | 14.29% 7 | 49 | |

Q3 How Do You Rate This Individual on PROFESSIONAL AND TEMPERAMENT, Based on the Following Criteria:

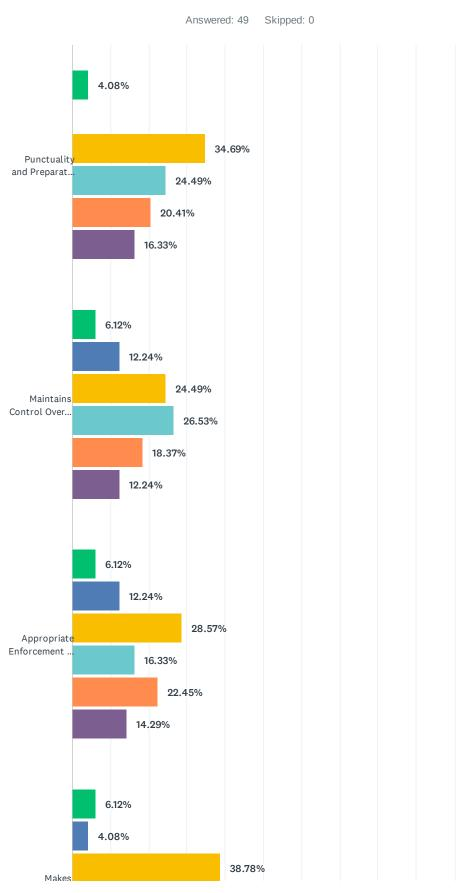


Hon. Margot F. Reagan, 2020 Judicial Evaluation Survey - Retention System Judges

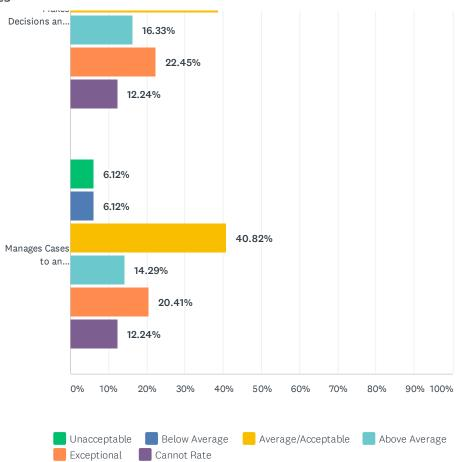


| | UNACCEPTABLE | BELOW AVERAGE | AVERAGE/ACCEPTABLE | ABOVE AVERAGE | EXCEPTIONAL | CANNOT RATE | TOTAL | WEIGI AVER |
|--|--------------|------------------|--------------------|------------------|--------------|----------------|-------|---------------|
| Acts in a Dignified Manner | 2.04% | 4.08% 2 | 24.49% 12 | 24.49% 12 | 34.69% 17 | 10.20% 5 | 49 | |
| Treats All People with Courtesy | 2.04% | 2.04% | 18.37% 9 | 30.61% 15 | 36.73% 18 | 10.20% 5 | 49 | |
| Acts with Patience and Self-Control | 2.04% | 4.08% | 20.41% 10 | 30.61% 15 | 32.65% 16 | 10.20% 5 | 49 | |
| Deals with Pro Se Litigants and Litigation Fairly and Effectively | 2.04% | 6.12% | 18.37% 9 | 14.29% | 26.53% 13 | 32.65% 16 | 49 | |
| Promotes Public Understanding of and Confidence in the Courts | 2.04% | 10.20% | 22.45% 11 | 22.45% | 26.53% 13 | 16.33% 8 | 49 | |

Q4 How Do You Rate This Individual on ADMINISTRATIVE CAPABILITY, Based on the Following Criteria:

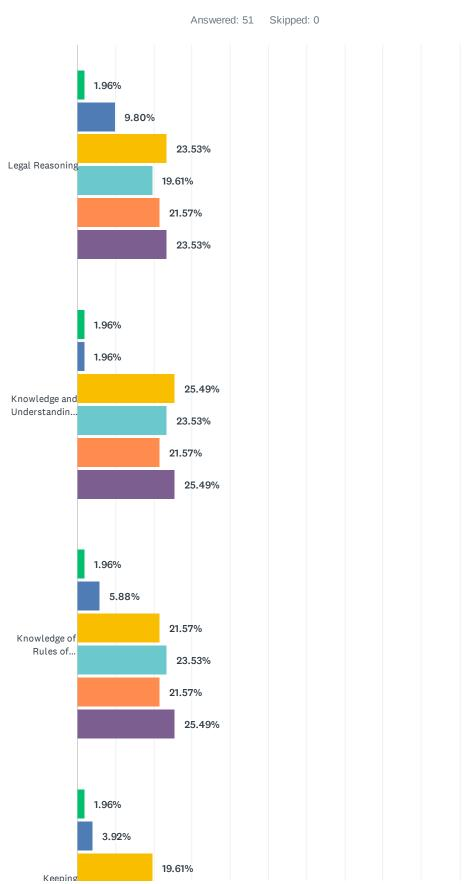


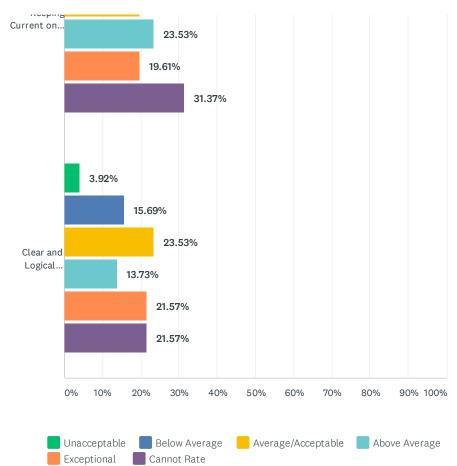
Hon. Margot F. Reagan, 2020 Judicial Evaluation Survey - Retention System Judges



| | UNACCEPTABLE | BELOW AVERAGE | AVERAGE/ACCEPTABLE | ABOVE AVERAGE | EXCEPTIONAL | CANNOT RATE | TOTAL | WEIGHT AVERAG |
|---|--------------|------------------|--------------------|------------------|--------------|----------------|-------|------------------|
| Punctuality and Preparation for Court | 4.08% 2 | 0.00% | 34.69% 17 | 24.49% 12 | 20.41% | 16.33% 8 | 49 | ; |
| Maintains Control Over the Courtroom | 6.12% | 12.24% 6 | 24.49% 12 | 26.53% 13 | 18.37% 9 | 12.24% | 49 | ; |
| Appropriate Enforcement of Court Rules, Orders and Deadlines | 6.12% | 12.24% | 28.57% 14 | 16.33% | 22.45% 11 | 14.29% 7 | 49 | ; |
| Makes Decisions and Rulings in a Timely Manner | 6.12% | 4.08% | 38.78% 19 | 16.33% 8 | 22.45% 11 | 12.24% 6 | 49 | ; |
| Manages Cases to an Expeditious Conclusion | 6.12% 3 | 6.12% | 40.82% 20 | 14.29% 7 | 20.41% | 12.24% 6 | 49 | ; |

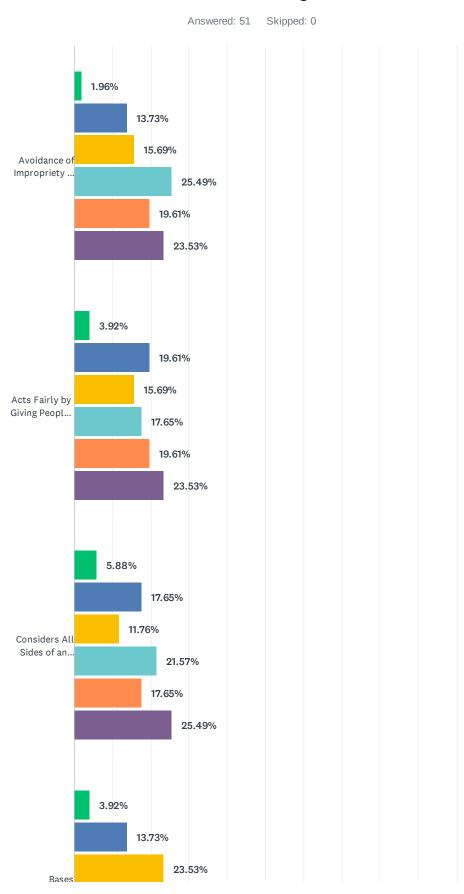
Q1 How Do You Rate This Individual on LEGAL ABILITY, Based on the Following Criteria

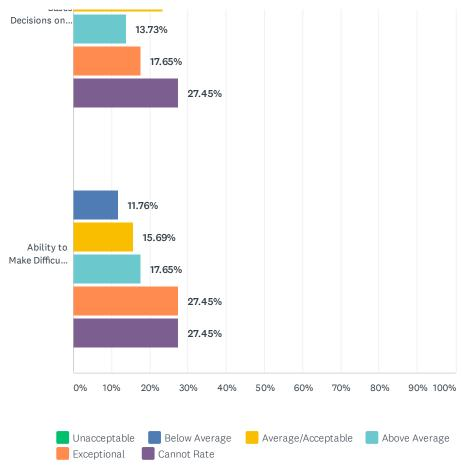




| | UNACCEPTABLE | BELOW AVERAGE | AVERAGE/ACCEPTABLE | ABOVE AVERAGE | EXCEPTIONAL | CANNOT RATE | TOTAL | WE AVE |
|--|--------------|------------------|--------------------|------------------|--------------|----------------|-------|-----------|
| Legal Reasoning | 1.96% 1 | 9.80% 5 | 23.53% 12 | 19.61% 10 | 21.57% 11 | 23.53% 12 | 51 | |
| Knowledge and Understanding of Substantive Law | 1.96% | 1.96% | 25.49% 13 | 23.53% 12 | 21.57% 11 | 25.49% 13 | 51 | |
| Knowledge of Rules of Procedure and Evidence | 1.96% | 5.88% | 21.57% 11 | 23.53% 12 | 21.57% 11 | 25.49% 13 | 51 | |
| Keeping Current on Developments in Law, Procedure and Evidence | 1.96% | 3.92% | 19.61% 10 | 23.53% | 19.61% | 31.37% 16 | 51 | |
| Clear and Logical Communications and Decisions | 3.92% 2 | 15.69% 8 | 23.53% 12 | 13.73% 7 | 21.57% | 21.57% | 51 | |

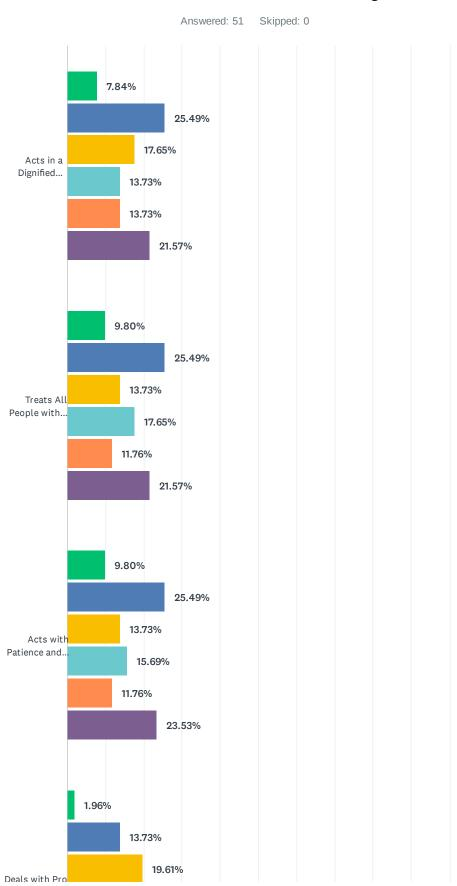
Q2 How Do You Rate This Individual on INTEGRITY AND IMPARTIALITY, Based on the Following Criteria:





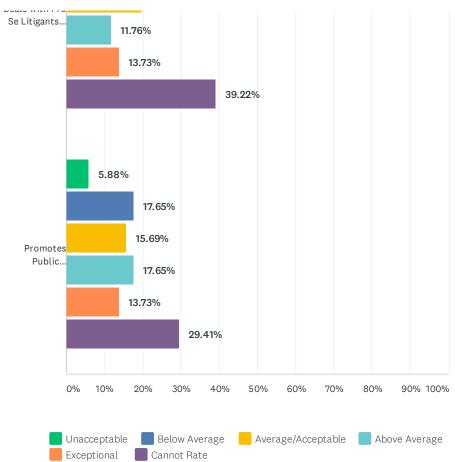
| • | | | | | | | | |
|--|--------------|------------------|--------------------|------------------|--------------|----------------|-------|----------------|
| | UNACCEPTABLE | BELOW AVERAGE | AVERAGE/ACCEPTABLE | ABOVE AVERAGE | EXCEPTIONAL | CANNOT RATE | TOTAL | WEIGH AVERA |
| Avoidance of Impropriety and the Appearance of Impropriety | 1.96% | 13.73% 7 | 15.69% 8 | 25.49% 13 | 19.61% 10 | 23.53% | 51 | |
| Acts Fairly by Giving People Individual Consideration | 3.92% 2 | 19.61% 10 | 15.69% 8 | 17.65% 9 | 19.61% | 23.53% | 51 | |
| Considers All Sides of an Argument With an Open Mind Before Rendering a Decision | 5.88% 3 | 17.65% 9 | 11.76% 6 | 21.57% | 17.65% 9 | 25.49% 13 | 51 | |
| Bases Decisions on the Law and Facts Without Regard to the Identity of the Parties or Counsel | 3.92% 2 | 13.73% 7 | 23.53% 12 | 13.73% 7 | 17.65% 9 | 27.45% 14 | 51 | |
| Ability to Make Difficulty or Unpopular Decisions | 0.00% | 11.76% 6 | 15.69% 8 | 17.65% 9 | 27.45% 14 | 27.45% 14 | 51 | |

Q3 How Do You Rate This Individual on PROFESSIONAL AND TEMPERAMENT, Based on the Following Criteria:



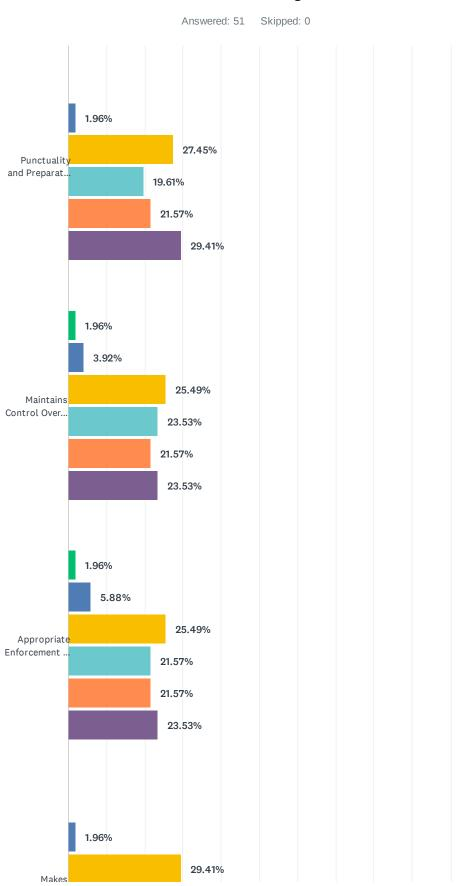
SurveyMonkey

Hon. Jeffrey Sanford, 2020 Judicial Evaluation Survey - Retention System Judges

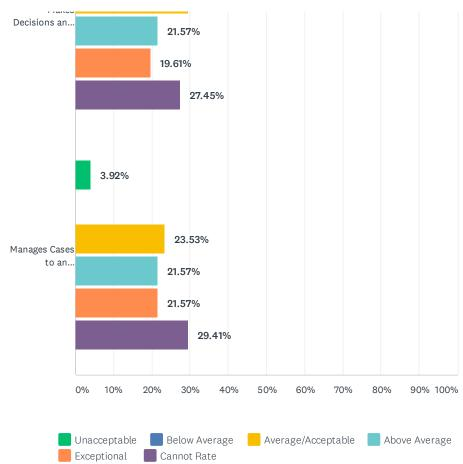


| | UNACCEPTABLE | BELOW AVERAGE | AVERAGE/ACCEPTABLE | ABOVE AVERAGE | EXCEPTIONAL | CANNOT RATE | TOTAL | WEIGI AVER |
|--|--------------|------------------|--------------------|------------------|-------------|----------------|-------|---------------|
| Acts in a Dignified Manner | 7.84% 4 | 25.49% 13 | 17.65% 9 | 13.73% 7 | 13.73% 7 | 21.57% 11 | 51 | |
| Treats All People with Courtesy | 9.80% 5 | 25.49% 13 | 13.73% 7 | 17.65% 9 | 11.76% 6 | 21.57% 11 | 51 | |
| Acts with Patience and Self-Control | 9.80% 5 | 25.49% 13 | 13.73% 7 | 15.69% 8 | 11.76% 6 | 23.53% 12 | 51 | |
| Deals with Pro Se Litigants and Litigation Fairly and Effectively | 1.96% | 13.73% | 19.61% 10 | 11.76% | 13.73% | 39.22% 20 | 51 | |
| Promotes Public Understanding of and Confidence in the Courts | 5.88% | 17.65% 9 | 15.69% 8 | 17.65% 9 | 13.73% | 29.41% 15 | 51 | |

Q4 How Do You Rate This Individual on ADMINISTRATIVE CAPABILITY, Based on the Following Criteria:



Hon. Jeffrey Sanford, 2020 Judicial Evaluation Survey - Retention System Judges



| | UNACCEPTABLE | BELOW AVERAGE | AVERAGE/ACCEPTABLE | ABOVE AVERAGE | EXCEPTIONAL | CANNOT RATE | TOTAL | WEIGHT AVERAGE |
|--|--------------|------------------|--------------------|------------------|--------------|----------------|-------|-------------------|
| Punctuality and Preparation for Court | 0.00% | 1.96% 1 | 27.45% 14 | 19.61% 10 | 21.57% 11 | 29.41% 15 | 51 | ; |
| Maintains Control Over the Courtroom | 1.96% | 3.92% | 25.49% 13 | 23.53% 12 | 21.57% 11 | 23.53% | 51 | ; |
| Appropriate Enforcement of Court Rules, Orders and Deadlines | 1.96% | 5.88% | 25.49% 13 | 21.57% | 21.57% 11 | 23.53% 12 | 51 | ; |
| Makes Decisions and Rulings in a Timely Manner | 0.00% | 1.96% | 29.41% 15 | 21.57% | 19.61% 10 | 27.45% 14 | 51 | ; |
| Manages Cases to an Expeditious Conclusion | 3.92% 2 | 0.00% | 23.53% 12 | 21.57% | 21.57% | 29.41% 15 | 51 | ; |